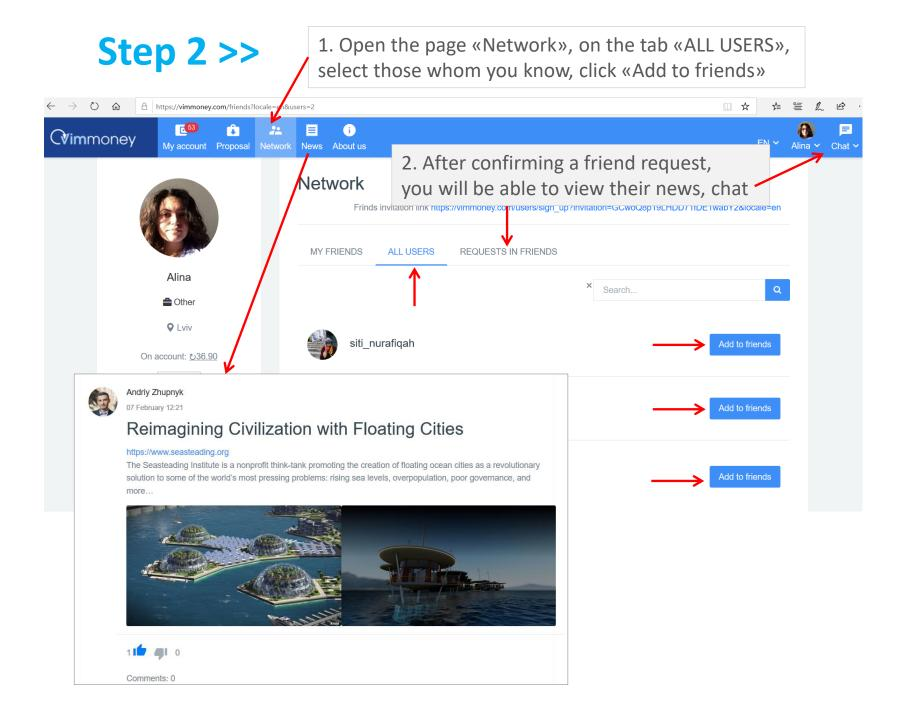
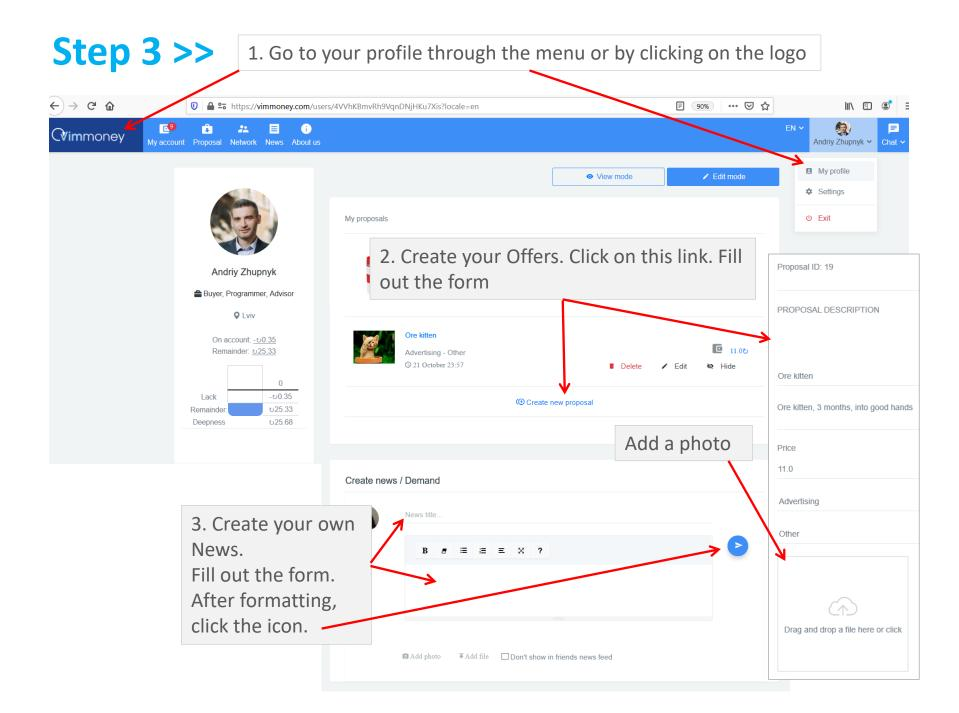
Registration on the site Vimmoney.com **Step 1 >>**

1. Open the page «Settings», fill in all required fields (with an asterisk) Tabs «PERSONAL DATA», «PUBLIC DATA»

← → ♂ ⓓ	🔽 🖨 😁 https://vimmoney.co	m /users/edit?locale=en	F (110%) 🗵 🏠	III\ 🗊 🔮 🗄
Wim money	[🗐 🔹 😕 My account Proposal Network	News About us	EN ~	Andriy Zhupnyk 🔶 Chat 🗸
Upload Allowed for	LE PHOTO your photo mats JPEG, PNG. hould not exceed 5MB.	PERSONAL DATA PUBLIC DATA	SECURITY	I My profile ✿ Settings ৺ Exit
	Delete photo Andriy Zhupnyk yer, Programmer, Advisor	Full name* Andriy Zhupnyk ID number 2821802290 Birthday*	PERSONAL DATA PUBLIC DATA PUBLIC DATA Nickname Andriy Zhupnyk	
On account: <u>v36.90</u> Excess: v15.79		 ⊡ 04/04/1977 E-mail* zhupnyk@gmail.com 	Phone number to publish * 0662147922 Will be displayed in your contacts	
The Deepness		Country* Ukraine 2. After adding the photo required fields, click on t		odate data



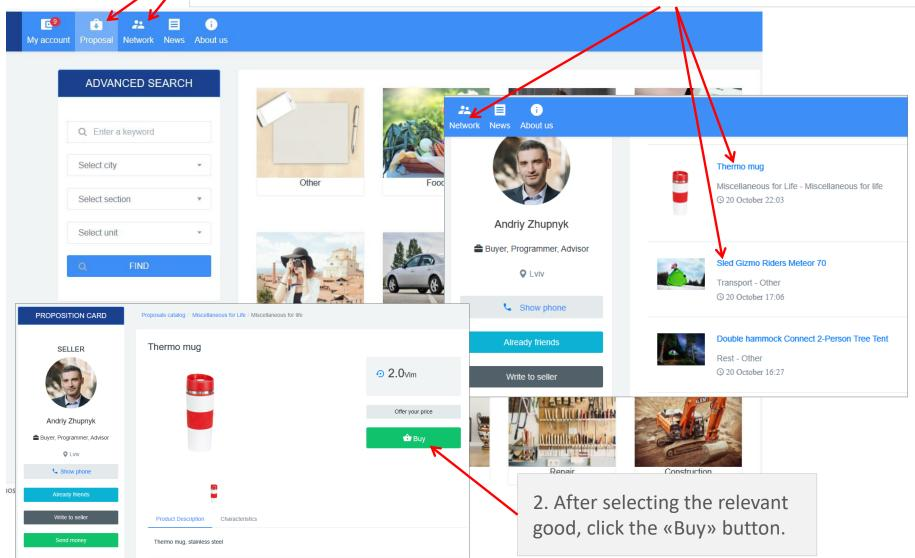


1. Perform a buy/sell test.

Step 4 >>

To do this, arrange with one of your friends to buy certain goods from each other. Go to the «Proposal» directory and select this good.

Or go to the seller's page through the tab «Network»-«MY FRIENDS».



Step 5 >>

1. After a successful purchase/sale, check the status of your account. Open the page «My Account»

